About This Report Message from the Chairman Sustainability Strategy Blueprint FENC's Contribution to UN SDGs Identification of Stakeholders and Material Topics Boosting Stakeholder Dialogue

Special Report

- **1** Fostering Robust Governance
- Enabling Unlimited Innovation

#### **S** Navigating a Green Future

- 2020 Highlights
- Targets and Progress
- Material Topics
- Overview of Environmental Statistic
- 3.1 Elevating Energy and Resource Efficiency
- 3.2 Responding to Climate Change
- 3.3 Preventing and Controlling Environmental Pollution
- Oreating Inclusive Society
- Cultivating Compassionate Bonds
- Advocating Balanced Coexistence
- Appendix



# Navigating a Green Future

- 3.1 Elevating Energy and Resource Efficiency543.2 Responding to Climate Change63
- 3.3 Preventing and Controlling Environmental Pollution

#### Target Readers:

#### Employee/ Labor Union

- Direct Customer
- Government
- Business Partner (Supplier/Contractor)
- Industry Association
   Local Resident and Organizatoin

Media

External Audit Agency/

■ Shareholder/Investor/


**Financial Institution** 

67



## Far Eastern New Century Corporation 2020 Sustainability Report | Navigating a Green Future

49



- About This Report Message from the Chairman Sustainability Strategy Blueprint FENC's Contribution to UN SDGs Identification of Stakeholders and Material Topics Boosting Stakeholder Dialogue
- Special Report
- Fostering Robust Governance
- Enabling Unlimited Innovation

## Navigating a Green Future

## 2020 Highlights

- Targets and Progress
- Material Topics
- Overview of Environmental Statistic
- 3.1 Elevating Energy and Resource Efficiency
- 3.2 Responding to Climate Change
- 3.3 Preventing and Controlling Environmental Pollution
- Oreating Inclusive Society
- Cultivating Compassionate Bonds
- Advocating Balanced Coexistence
- Appendix





Far Eastern New Century Corporation 2020 Sustainability Report | Navigating a Green Future

50

## 2020 Highlights

Winning 2020 FinanceAsia **New Cogeneration Plant Best Environmental Certified Energy Efficient Plant by Ministry of Economic Affairs Stewardship Award** Winning Excellence for the 2020 Far Eastern Group Energy Conversation Award **Air Pollutants Reduction in Non-Recycled** Water Withdrawal Per and Non-Reused Waste Per Unit Production **Per Unit Production** Unit Production Percentage of Reduction Recycled and Reused Waste 88% 0% Reduction Power Generated at Solar Power Capacity **Solar Power Station** Energy Saving Projects **7** GHG Emissions Avoided **78,955tCO**<sub>2</sub>e 12.4 MW Water Saved Through Water Water Recycling **FEAV Honored in Vietnam** Consumption Water Conservation Projects 98% **Bình Dương Green Book,** Rate Reduced Receiving 6% **LEED Silver Certification** %

About This Report Message from the Chairman Sustainability Strategy Blueprint FENC's Contribution to UN SDGs Identification of Stakeholders and Material Topics Boosting Stakeholder Dialogue

Special Report

- Fostering Robust Governance
- Enabling Unlimited Innovation
- S Navigating a Green Future
- 2020 Highlights
- Targets and Progress
- Material Topics
- Overview of Environmental Statistic
- 3.1 Elevating Energy and Resource
- Efficiency 3.2 Responding to Climate Change
- 3.3 Preventing and Controlling Environmental Pollution
- **4** Creating Inclusive Society
- Cultivating Compassionate Bonds
- Advocating Balanced Coexistence
- Appendix



#### Far Eastern New Century Corporation 2020 Sustainability Report | Navigating a Green Future

51



Note: The first 4 targets are set with 2017 as the base year. The targets are applicable to 17 production sites.

- About This Report Message from the Chairman Sustainability Strategy Blueprint FENC's Contribution to UN SDGs Identification of Stakeholders and Material Topics Boosting Stakeholder Dialogue
- Special Report
- Fostering Robust Governance
- Enabling Unlimited Innovation
- **S** Navigating a Green Future
  - 2020 Highlights
  - Targets and Progress

#### **Material Topics**

- Overview of Environmental Statistic
- 3.1 Elevating Energy and Resource Efficiency
- 3.2 Responding to Climate Change
- 3.3 Preventing and Controlling Environmental Pollution
- Oreating Inclusive Society
- Cultivating Compassionate Bonds
- Advocating Balanced Coexistence
- Appendix



#### Far Eastern New Century Corporation 2020 Sustainability Report | Navigating a Green Future

# **Material Topics**

#### **Elevate Energy and Resource Efficiency**

#### Significance and Goals for FENC

FENC regards natural resources as shared resources. Our goal is to improve the efficiency of energy and resource use to avoid depletion due to over consumption.

## Management and Effective Assessment Approach

- Establish targets for reducing energy and resource use.
- · Appropriate budget and establish intercompany authority.
- Implement reduction projects and regularly performance tracking.
- Obtain international certifications such as ISO 14001 and ISO 50001.

#### Authority

- Energy Task Force
- All production sites





#### **Respond to Climate Change**

#### Significance and Goals for FENC

FENC evaluates the risks and opportunities brought by climate change, responding with strategies and implementations that avoid GHG emissions and slow down global warming.

## Management and Effective Assessment Approach

- Conduct R&D on products that mitigates effects of climate change.
- · Continue to expand the scope and category of GHG inventory.
- · Increase the use of renewable energy.
- Obtain international certifications such as ISO 14001 and ISO 50001.

#### Authority

Energy Task Force
All production sites



## Prevent and Control Environmental Pollution

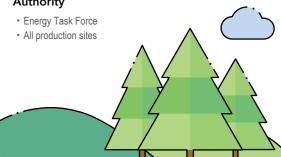
#### Significance and Goals for FENC

FENC cherishes natural habitat and resources. We are dedicated to keeping pollutants from damaging local environment. By recycling and upcycling land and ocean waste, we prolong the life cycle of natural resources, and safeguard biodiversity and environmental sustainability.

#### Management and Effective Assessment Approach

- Establish pollution reduction targets.
- · Introduce innovative production and facilities.
- · Environmental impact assessment for new plant locations.
- Establish corporate authority to track progress.

#### Authority



About This Report Message from the Chairman Sustainability Strategy Blueprint FENC's Contribution to UN SDGs

Identification of Stakeholders and Material Topics

Boosting Stakeholder Dialogue

- Special Report
- **1** Fostering Robust Governance
- Enabling Unlimited Innovation


#### S Navigating a Green Future

- 2020 Highlights
- Targets and Progress
- Material Topics
- Overview of Environmental Statistic
- 3.1 Elevating Energy and Resource Efficiency
- 3.2 Responding to Climate Change
- 3.3 Preventing and Controlling Environmental Pollution
- Oreating Inclusive Society
- Cultivating Compassionate Bonds
- Advocating Balanced Coexistence
- Appendix



## **Overview of Environmental Statistic**

FENC has a consistent track record in fostering environmental sustainability. With source reduction and recycling as the two major strategies, the goal is to enhance efficiency in resource consumption and mitigate effects of climate change and environmental pollution. It is our unwavering commitment to preserve the beauty of mother nature for our future generations.

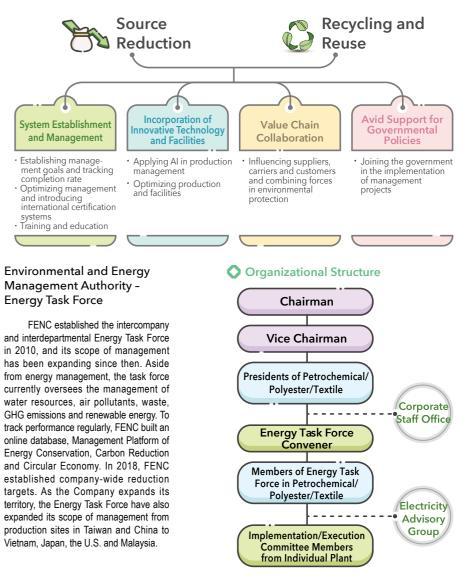


Environmental Impact Avoided in 2020 Environmental Impact on Operation in 2020

Note: Please refer to the chapter content for details.

#### Far Eastern New Century Corporation 2020 Sustainability Report | Navigating a Green Future

#### Strategies and Guidelines on Environmental Sustainabilit



- About This Report
- Message from the Chairman
- Sustainability Strategy Blueprint
- FENC's Contribution to UN SDGs
- Identification of Stakeholders and Material Topics
- **Boosting Stakeholder Dialogue**
- Special Report
- **1** Fostering Robust Governance
- Enabling Unlimited Innovation
- **S** Navigating a Green Future
- 2020 Highlights
- Targets and Progress
- Material Topics
- Overview of Environmental Statistic
- 3.1 Elevating Energy and Resource Efficiency
- 3.2 Responding to Climate Change
- 3.3 Preventing and Controlling Environmental Pollution
- Oreating Inclusive Society
- Cultivating Compassionate Bonds
- Advocating Balanced Coexistence
- Appendix



Special Budget for Energy Reduction and Environmental Protection

To implement projects on energy reduction and environmental protection and to fulfill environmental sustainability, FENC sets special budgets aside to further the cause. In 2010, NT\$2 billion was appropriated for the special energy reduction budget. Since 2018, FENC has carried out 212 projects during phase II of the special budget for energy reduction. Total budget appropriated has amounted to NT\$1.94 billion. For more details on the performance of the special budget, please refer to the section on "Measures and performance in energy and carbon reduction" under 3.1.1 Energy Management.

#### Internal Energy Efficiency Incentives

In the continuing pursuit of breakthroughs in energy reduction, FENC must foster interactions and exchange among its affiliates, and learn from industry peers to inspire higher technological achievements that will increase energy efficiency. FENC awarded the first Far Eastern Group Energy Conservation Award in 2005. The award gives recognitions to exemplary energy saving performance and technology, and encourages consistent implementation of energy saving projects to control energy costs. The project of excellence for the 2020 Far Eastern Group Energy Conversation Award went to Hsinpu Chemical Fiber Plant's cogeneration plant project, an achievement applauded by the entire Far Eastern Group.

## **3.1 Elevating Energy and Resource Efficiency**

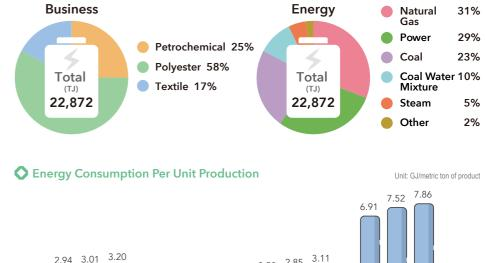
3.1.1 Energy Management

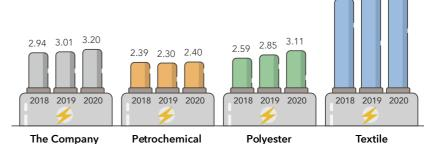
#### Management Guidelines and Measures



Energy consumption per unit production went up by 3% in 2020. The increase is caused by declining production due to COVID-19 at a few production sites. In addition, the new production sites are still conducting pilot runs, and energy consumption is yet to stabilize, causing an overall increase in energy consumption per unit production. Total energy consumption increased by 9% comparing to the previous year because of higher production capacity in Polyester Business.

#### **Q** 2020 Energy Consumption





Note: The Textile Business does not include FEAZ, FEAV and FENV.

- About This Report
- Message from the Chairman
- Sustainability Strategy Blueprint
- FENC's Contribution to UN SDGs
- Identification of Stakeholders and Material Topics
- **Boosting Stakeholder Dialogue**
- Special Report
- Fostering Robust Governance
- Enabling Unlimited Innovation
- Navigating a Green Future
- 2020 Highlights
- Targets and Progress
- Material Topics
- Overview of Environmental Statistic
- 3.1 Elevating Energy and Resource Efficiency
- 3.2 Responding to Climate Change
- 3.3 Preventing and Controlling Environmental Pollution
- Creating Inclusive Society
- **5** Cultivating Compassionate Bonds
- 6 Advocating Balanced Coexistence
- Appendix



	argy Consumption												Unit: TJ
			Petrochemica	I	Polyester			Textile			Total		
	-	2018	2019	2020	2018	2019	2020	2018	2019	2020	2018	2019	2020
	Purchased Power	875	1,234	1,274	3,048	3,488	3,890	1,971	1,919	1,697	5,894	6,641	6,861
Devices	Purchased Green Power	0	0	0	1	1	1	0	0	0	1	1	1
Power	Self-generated Green Power	0	2	3	4	5	11	30	29	32	34	36	46
	Electricity	875	1,236	1,277	3,053	3,494	3,902	2,001	1,948	1,729	5,929	6,678	6,908
Nat	ural Gas	3,264	4,645	4,398	1,366	1,694	2,226	810	789	688	5,440	7,128	7,312
Hea	avy Oil	0	0	0	397	240	266	72	60	43	469	300	309
Fue	l Oil	0	0	0	0	1	3	0	0	0	0	1	3
Coa		0	0	0	1,071	2,924	4,364	338	975	1,100	1,409	3,899	5,464
Coa	l Water Mixture	11	0	0	2285	2257	2246	106	125	103	2,402	2,382	2,349
Stea	am	0	0	0	337	341	323	400	277	204	737	618	527
Tota	al	4,150	5,881	5,675	8,509	10,951	13,330	3,727	4,174	3,867	16,386	21,006	22,872

Note: 1. Above figures are energy consumption for production procedure. 2. Heating value is based on heating value coefficient at each production site. 3. Energy consumption outside of the organization is not included. 4. The energy consumption of APG Polytech has been counted since July 2019.

#### System Establishment and Management

ISO 14001

ISO 50001

Energy

Systems

Environmental

Management Systems

C Energy Consumption

As FENC expands, so does the coverage of ISO 14001 and ISO 50001 on environmental and energy management systems. The Company devotes ongoing efforts in optimizing the management systems to enhance energy and carbon reduction. Production sites at some locations have established Regulations Governing Rewards for Energy Efficiency to encourage all employees to participate in energy reduction campaigns.

#### Environmental and Energy Management Certification Passed at Production Sites

Sites with Certifications	Coverage Rate of Production Sites
Hsinpu Chemical Fiber Plant, Kuanyin Chemical Fiber Plant, OGM, Kuanyin Dyeing and Finishing Plant, OPSC, FEIS, WHFE, FIGP (), OTIZ, FEDZ, FEAV, FENV, Polyester Plant of FEPV, textile plant of FEPV, Headquarters	64%

Plant 2 of OPTC, Hsinpu Chemical Fiber Plant , Kuanyin Chemical Fiber Plant, Kuanyin Dyeing and Finishing Plant, 41% Management Hukou Mill, OPSC, FEIS, FEIW, Headquarters

#### Incorporation of linnovative Technology and Facility

The age of AI is progressing rapidly, and FENC has devoted considerable efforts into developing AI applications. To implement digital transformation, Industry 4.0 was incorporated into Plant 2 of OPTC during the construction stage. With a smart platform as the core, the system is part of a brand new smart factory. Its production process entails VR training; smart electronic inspection; smart logistics management; electronic safety and energy bulletin; wall screen surveillance system. The plant also utilizes AI to improve quality forecast and energy efficiency.

#### Avid Support for Governmental Policies

Bureau of Energy, Ministry of Economic Affairs mandates 1% energy saving rate for major energy users. This mandate has been extended to 2024. Production sites in Taiwan have abided by this requirement, and in the past 6 years, their energy saving performance have exceeded government expectation.

#### Energy Saving Rate at Production Sites in Taiwan

	2015	2016	2017	2018	2019	2020
Energy Saving Rate	1.9%	2.3%	2.0%	2.0%	2.1%	1.4%

Linite T

- **About This Report** Message from the Chairman
- Sustainability Strategy Blueprint FENC's Contribution to UN SDGs
- Identification of Stakeholders and Material Topics
- **Boosting Stakeholder Dialogue**
- Special Report
- Fostering Robust Governance
- Enabling Unlimited Innovation

#### Navigating a Green Future

- 2020 Highlights
- Targets and Progress
- Material Topics
- Overview of Environmental Statistic
- 3.1 Elevating Energy and Resource Efficiency
- 3.2 Responding to Climate Change
- 3.3 Preventing and Controlling Environmental Pollution
- Creating Inclusive Society
- **5** Cultivating Compassionate Bonds
- 6 Advocating Balanced Coexistence

Appendix





#### Proactive Energy Control with AI

OPTC developed AI applications for active energy management, a first among industry peers. The project is a 2-phased collaborative effort with Academia Sinica. Phase I involves the collection and processing of energy-related operational data. The processed data is applied toward establishing AI energy baseline (EBL) using RapidMiner. With a period of multi-faceted in-depth discussions, the team cleared away several issues, demonstrating patience and professionalism that perfected the system. OPTC delivered an impressive debut on its first try at AI. During the process. the plant also acquired the ability to develop AI applications with ownership of the source code and the know-how, which can be expanded toward high-level production control, operational optimization as well as warning for malfunctioning equipment. The plant will continue to utilize the technology to improve production efficiency and reduce operating costs.



13 CUMAT

TRY INVIATION 13 CLIMATE

OPTC Initiates the Future of AI, Control Quality and Energy Consumption

# Al Assistant for Energy Efficiency

FEFC collaborates with Yuan-Ze University to develop AI applications based on data collected from the public cooling tower. The AI model assists operators of public facilities in decision making when it comes to equipment operation and allocation, which reduced energy loss caused by human errors. Comparing to the previous year, energy consumption from the cooling fans and pumps decreased by 79,710 kWh; daily makeup water is reduced by 16.3 kL, which saves NT\$225,924 in costs. With the AI assistant, FEFC has accomplished both energy and water saving goals.

#### Far Eastern New Century Corporation 2020 Sustainability Report | Navigating a Green Future

#### **Digitization of Textile Production**



FEIW conducted an 18-month project that combines energy management, online monitoring and smart manufacturing in the textile industry. The project improves product quality, conserves manpower and reduces energy costs. The plant submitted technological development proposals for governmental incentives at multiple levels and received NT\$5.56 million in subsidy. This project is in line with international trends on smart and green manufacturing. It also aligns with the technologically-oriented focus in the global textile industry.

Measures and Performance in Energy and Carbon Reduction

FENC's efforts in energy and carbon reduction continues in 2020 with 97 special projects aiming at facility improvement and targeting conservation of electricity.

## **2020 Energy and Carbon Reduction Projects**



Modifying production parameters, such as temperature, pressure and operating period.

Optimizing, upgrading and updating air conditioning, air pressure, boilers, power generators, motors, lighting as well as production equipment, such as installing low liquor ratio dyeing machine and replacing single-screw extruder with twin-screw extruder.

Revamping inverter air compressor, improving cooling system, adjusting operating hours and discontinuing operation.



- About This Report
- Message from the Chairman
- Sustainability Strategy Blueprint
- FENC's Contribution to UN SDGs
- Identification of Stakeholders and Material Topics
- Boosting Stakeholder Dialogue
- Special Report
- **1** Fostering Robust Governance
- Enabling Unlimited Innovation
- **S** Navigating a Green Future
- 2020 Highlights
- Targets and Progress
- Material Topics
- Overview of Environmental Statistic
- 3.1 Elevating Energy and Resource Efficiency
- 3.2 Responding to Climate Change
- 3.3 Preventing and Controlling Environmental Pollution
- Oreating Inclusive Society
- Cultivating Compassionate Bonds
- Advocating Balanced Coexistence
- Appendix



#### **Q** 2020 Energy Conservation and Carbon Reduction Project

		Energy	GHG Emissions	Avoided (tCO <sub>2</sub> e)
		Conservation (TJ)	Scope 1	Scope 2
	Improvement on Production Process	316	366	43,945
Project	Improvement on Equipment	145	0	21,124
	Energy Management	96	0	13,520
	Petrochemical	6	0	909
Business	Polyester	503	366	70,803
	Textile	48	0	6,877
	Total	557	366	78,589

1. Performance on energy conservation is an estimate derived from comparison to pre-project energy conservation with original production process and equipment.

- 2. The calculation of heating value is based on the heating value coefficients from all production sites.
- 3. GHG emission factors: GHG emission factors in Taiwan are based on "GHG Emission Factors" version 6.0.4 from Bureau of Energy, MOEA and Environmental Protection Administration. GHG emission factor for electricity is 0.509 tCO<sub>2</sub>e/1000 kWh, 3.02468 tCO<sub>2</sub>e/t for heavy oil. Calculation of GHG emission factors for electricity in China is based on the local electrical grid. The GHG emission factor in China for electricity is 0.7035 tCO<sub>2</sub>e/1000 kWh.

GHG includes CO2, CH4, N2O, PFCs, HFCs, SF6 and NF3.

#### Energy Conservation and Carbon Reduction Projects

	2018	2019	2020
Actual Investment (NT\$1,000)	454,498	127,361	61,959
Savings (NT\$1,000)	143,379	50,078	40,958
Energy Conservation (TJ)	659	498	557
GHG Emissions Avoided (tCO2e)	89,195	74,151	78,955



#### Condensate Recovery with New Slurry Preheater

At Plant 2 of OPTC, the TA slurry used during purification is preheated in multiple stages. The heating sources include flash evaporation and condensate, which are produced in the crystallizer. With improvement measures, the system is capable of capturing residual heat from the condensate at approximately 160°C. The TA slurry is heated to 125°C before being sent to the preheater where temperature rises to 136°C. The system increases preheating temperature by 6°C, thus reducing the use of high-pressure vapor for heating, as well as natural gas consumption at the boilers. The improvement saves approximately 18,363 metric tons of high-pressure vapor annually, and NT\$14.6 million in costs.



13 CLIMATE

On-site facility

#### Far Eastern New Century Corporation 2020 Sustainability Report | Navigating a Green Future

# Electricity

#### Cogeneration Plant Upgrade

The cogeneration plant at Hsinpu Chemical Fiber Plant was inaugurated in 1985. After 24 years of non-stop operation, the facility is now dated and extremely energy intensive. With boilers running at 86% energy efficiency, the plant is not functioning at its optimal level. To ensure consistent energy supply for the production units, the plant is equipped with the most energy efficient equipment from Japan, Europe and the U.S. The plant also utilizes visualization module, control system and total productive maintenance (TPM) to improve operational reliability and plant-wide energy efficiency. The plant aims to build a smart manufacturing plant with maximum performance and minimal energy consumption as well as carbon



7 AFFORDABLE AND 9 INDUSTRY, INNOVATION 13 CLIMATE

Birdseye view of the new cogeneration plant

emissions. The new cogeneration plant was completed in 2019 and the energy efficiency for boilers has jumped to 92.5%. In March 2020, the cogeneration plant was approved by the Ministry of Economic Affairs. After Ministry of Economic Affairs conducted on-site inspection as required in Energy Utilization Manual in July, Hsinpu Chemical Fiber Plant is now a government certified energy efficient plant.

#### Air-Cooled Heat Exchanger

FEIS used to rely solely on water-cooled heat exchanger for cooling, and maintaining consistent operation is quite energy intensive. In 2020, FEIS purchased an air-cooled heat exchanger, which is equipped with 4 fans. The new heat exchanger cools the process fluid by introducing ambient air and allowing heat to transfer from the hot fluid to the cool air. With a hybrid arrangement of aircooled and water-cooled heat exchangers, both may serve as a fall back. Since air-cooled heat exchanger cools processing fluid with ambient air. there is no need for cooling tower, oump and pipelines.



making the device low-maintenance; high in efficiency; water and energy efficient. The upgrade has saved NT\$27.09 million in annual energy costs.

#### Energy Efficiency for Cooling Pump

Plant 2 of OPTC collaborates with its suppliers and Academia Sinica to examine the operation of the cooling pump at the processing area and determine actual needs. The plant recalibrated the flowmeters based on the analysis, and noticed that the total cooling water flow is higher than the system design. This is an opportunity for energy reduction. The plant conducted hydraulic and energy analysis to accomplish this goal, and decided to switch to high-efficiency pumps. Three cooling pumps were added and variable-frequency drive for motors was installed to regulate pump operation. The improvement reduced 124 kWh of power consumption per hour, 990 MWh per year, and saves NT\$2.48 million in costs.

- About This Report
- Message from the Chairman
- Sustainability Strategy Blueprint
- FENC's Contribution to UN SDGs
- Identification of Stakeholders and Material Topics
- Boosting Stakeholder Dialogue
- Special Report
- **1** Fostering Robust Governance
- Enabling Unlimited Innovation

#### S Navigating a Green Future

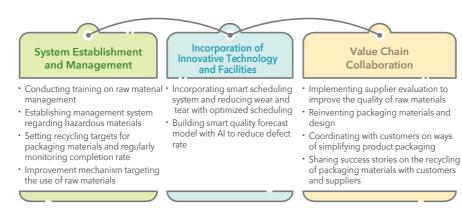
- 2020 Highlights
- Targets and Progress
- Material Topics
- Overview of Environmental Statistic
- 3.1 Elevating Energy and Resource Efficiency
- 3.2 Responding to Climate Change
- 3.3 Preventing and Controlling Environmental Pollution
- Oreating Inclusive Society
- Cultivating Compassionate Bonds
- Advocating Balanced Coexistence
- Appendix



#### 3.1.2 Raw Material Management

FENC monitors raw material usage consistently and dedicates efforts in the improvement of production process and techniques. We introduce innovative technology and system, ensuring sound management and improve the efficiency use and recycling of raw materials. We also expand the power of influence by forming an alliance with suppliers and customers, pledging to protect the environment by optimizing packaging methods.

#### Raw Material Management Guidelines and Measures



We pay meticulous attention to the packaging materials for our products and give priority consideration to environmentally friendly materials. We also avoid overpackaging and recycle used packaging materials. In addition to recycling within the plant, we collaborate with licensed recycling companies, which recycle packaging materials from the domestic customers, treat them and deliver them back to the production sites in reusable condition. In 2020, there were no oil, fuel and chemical leakages. We have a long established recycling management system. By providing customers incentives and engaging in continuous dialogue, we convinced them to help us recycle packaging materials such as pallets, paper tubes and pegboards. In 2020, the average recycling rate for packaging materials at all production sites is 69%, which is up by 5 percentage points from the previous year.

To minimize the use of packaging materials, OGM started using baffled bulk bags for product delivery since 2019 and encourages the recycling of these bags. Those that cannot be reused are stored separately before being collected by recycling companies. The recycling and reuse practices are a demonstration of the circular economy concepts. OGM no longer uses pallets and increases the capacity of tank trucks in order to reduce packaging materials. FEIS recycles the pallets and repairs damaged ones in house. Therefore, FEIS did not purchase any new pallets in 2020. The polyester plant of FEPV trains all on-site employees on ways of avoiding losing the PE film that covers the textile trolley during delivery, and designates staff to be in charge of recycling, bring the 2020 recycling rate to 81.4%.

#### Far Eastern New Century Corporation 2020 Sustainability Report | Navigating a Green Future

#### Maximizing the Value of Pallets and Packaging Materials Through Recycling

12 RESPONSIBLE CONSUMPTION AND PRODUCTION	<b>17</b> PARTNERSHIPS FOR THE GOALS
	8

17 PARTNERSHIPS FOR THE GOALS

8

WHFE is shipping textile films for domestic customers in recycled pallets. The plant also repairs pallets that came with shipments of raw materials or modifies them for the delivery of its own products. Working with licensed recycling companies, WHFE recycles packaging materials from the domestic market, and reuses them after cleanup. In 2020, 60% of the wooden pallets were recycled, which reduces NT\$2.31 million in costs. The PP bags that came with shipments of raw materials are recycled and reused by FEIS. All new bags are used at least twice, and the recycling rate for raw material packaging has reached 82%.



#### Supplier Collaboration on Recycling Packaging Materials

To reduce waste, minimize deforestation and protect the natural habitat, FEIS provided audit and coaching for suppliers in 2020 to improve the quality of packaging materials. FEIS encourages suppliers to minimize the use of packaging materials, switch from small to large packages, and target the recycling and reuse of wooden pallets and PP bags. FEIS gives priority consideration to environmentally friendly materials, focusing on recycling and reuse, and avoiding over packaging. Each month, the plant quantifies the recycled materials, recycling rate and completion rate, and reviews unmet goals. The recycling mechanism has prolonged the life cycle of packaging materials, and in turn reduced waste as well as costs. We commission licensed recycling companies to recycle packaging materials from the domestic market. Without compromising quality and customer satisfaction, we convinced customers to accept shipment in recycled bags that are in reusable condition. In terms of effectiveness, Staple Fiber Unit improved the recycling rate of wooden pallets from 60% to 70%. The unit also repairs damaged PP bags for reuse, increasing the recycling rate of from 98% to 100%. Staple Fiber Unit recycles carton boxes and wooden pallets from customers. Through production-marketing coordination, the unit reduces the use of wooden pallets during product delivery.

- About This Report
- Message from the Chairman
- Sustainability Strategy Blueprint
- FENC's Contribution to UN SDGs
- Identification of Stakeholders and Material Topics
- Boosting Stakeholder Dialogue
- Special Report
- **1** Fostering Robust Governance
- Enabling Unlimited Innovation

#### S Navigating a Green Future

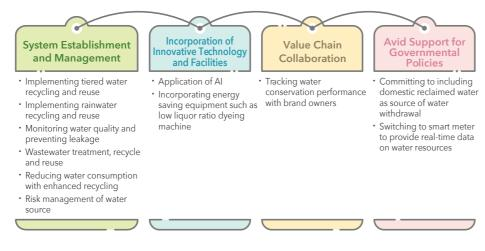
- 2020 Highlights
- Targets and Progress
- Material Topics
- Overview of Environmental Statistic
- 3.1 Elevating Energy and Resource Efficiency
- 3.2 Responding to Climate Change
- 3.3 Preventing and Controlling Environmental Pollution
- Oreating Inclusive Society
- Cultivating Compassionate Bonds
- Advocating Balanced Coexistence

Appendix

# 3

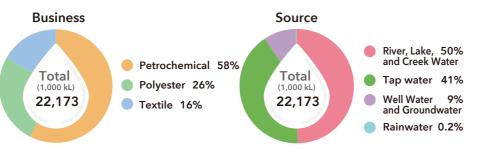
#### 3.1.3 Water Resources Management

**O** Water Resources Management Guidelines and Measures



FENC regards water as a shared resource. We value local water resources and their surrounding environment at all production sites. We have established reduction goals and continue to reduce water withdrawal and consumption per unit production. Working with our customers, we strive to mitigate the depletion of water resources. When planning for water withdrawal, we take governmental policies, corporate development and industry evolvement into account. We also consider the needs of local residents, managing and distributing water resources in a reasonable and effective manner to avoid the depletion of resources. We do not pose any negative impacts on local residents and natural habitats in terms of the quantity and the approach of water withdrawal.

#### **Water Withdrawal in 2020**



#### Far Eastern New Century Corporation 2020 Sustainability Report | Navigating a Green Future

#### **Water Withdrawal and Water Consumption**

	Peti	rochem	nical	Polyester			Textile			Total		
	2018	2019	2020	2018	2019	2020	2018	2019	2020	2018	2019	2020
Surface Water	3,467	7,526	6,690	1,280	1,404	2,013	3,095	3,124	2,406	7,842	12,054	11,109
Third-party Water	6,340	6,292	6,077	1,882	1,793	1,855	1,475	1,191	1,169	9,697	9,276	9,101
Groundwater	15	0	2	1,733	1,919	1,848	152	121	68	1,900	2,040	1,918
Rainwater	22	13	13	0	0	0	137	68	32	159	81	45
Total Water Withdrawal	9,844	13,831	12,782	4,895	5,116	5,716	4,859	4,504	3,675	19,598	23,451	22,173
Total Water Consumption	5,357	7,483	6,737	2,351	2,481	2,841	1,626	1,226	578	9,334	11,190	10,156

Unit: 1.000 kL

Unit: kL/metric ton of product

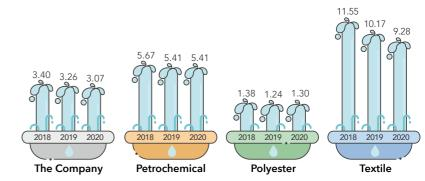
#### Note

 Water consumption refers to the difference between water withdrawal and wastewater discharge. The main cause for water consumption is evaporation at the cooling tower. Additonally, water consumption also occurs during the production process.

2. Total dissolved solids (TDS) in all categories of water withdrawal are under 1,000 mg/L.

Surface water source including river, lake and creek water; third-party water source is mainly tap water; groundwater source including well water and all groundwater taken in plants are renewable groundwater.

#### **Water Withdrawal Per Unit Production**



Note: The Textile Business does not include FEAZ, FEAV and FENV.

In 2020, the total water withdrawal was down by 5% comparing to the previous year. Total water consumption also dropped by 9% largely due to lower production in Petrochemical and Textile Businesses, resulting in lower water demand. Comparing to 2019, water withdrawal per unit production also dropped by 9%. FEDZ, which is under Textile Business, implemented several water conserving measures, including the replacement of 31 low liquor ratio dyeing machine. The measures delivered noticeable results. In 2020, water withdrawal for Textile Business was reduced by 18%.

- **About This Report**
- Message from the Chairman
- Sustainability Strategy Blueprint
- FENC's Contribution to UN SDGs
- Identification of Stakeholders and Material Topics
- **Boosting Stakeholder Dialogue**
- Special Report
- Fostering Robust Governance
- Enabling Unlimited Innovation
- Navigating a Green Future
- 2020 Highlights
- Targets and Progress
- Material Topics
- Overview of Environmental Statistic
- 3.1 Elevating Energy and Resource Efficiency
- 3.2 Responding to Climate Change
- 3.3 Preventing and Controlling Environmental Pollution
- Creating Inclusive Society
- **5** Cultivating Compassionate Bonds
- 6 Advocating Balanced Coexistence
- Appendix



#### Water Saving Measures and Performance

The focus for FENC is on reducing drift and evaporation loss at the cooling tower, and controlling the production process to improve the cycle of concentration and reduce water consumption. Examples include the energy saving device installed for the cooling tower at FEDZ, which chills hot return water from 55°C to 35°C. Prior to installing the device, 1000kL of hot return water is discharged daily as wastewater. The temperature decrease means no hot return water is discharged, which is a remarkable improvement.

#### Outcome of Water Saving Project in 2020

	Investment (NT 1,000)	Water Saved (kL/year)	Percentage to Water Withdrawal
Petrochemical	26,856	711,360	6%
Polyester	10,906	237,041	4%
Textile	10,658	436,142	12%
The Company	48,420	1,384,543	6%

Note: Water saved is calculated by before the project with the same facility and same production procedure.

#### Water Recovery and Reuse

Recycled and reused water increased by 2% in 2020, and the recycling rate stays on par with the previous year at 98%. The recycling rate of circulated water, which is not included in the aforementioned recycling rate, is 32%. Jumping by 1 percentage point from the previous year, it is an impressive testimony to the Company's water conservation efforts.

#### Water Recycled and Reused

	Tuter ne	cycica											OTIL: 1,000 KL
		Pe	trochem	ical	Polyester			Textile			Total		
		2018	2019	2020	2018	2019	2020	2018	2019	2020	2018	2019	2020
Circu		568,526	774,541	728,309	398,736	403,432	476,094	36,155	34,732	34,858	1,003,417	1,212,705	1,239,261
rculating Water	Others	12,853	7,527	10,994	1,237	974	893	0	0	0	14,090	8,501	11,887
Recycled V	Recycled Water Excluding Reclaimed Water	376	4,956	4,943	788	725	896	3,134	1,865	997	4,298	7,546	6,836
Water	Reclaimed Water	1,377	1,988	2,083	186	182	154	2,249	1,322	928	3,812	3,492	3,165
Otł	ners	433	667	292	0	85	0	0	0	0	433	752	292
Recy	l Water /cled Reused	583,565	789,679	746,621	400,947	405,398	478,037	41,538	37,919	36,783	1,026,050	1,232,996	1,261,441
Note:													

1. Circulating water refers to used water that is not discharged, but applied back to the original circulation and reused.

2. Recycled water refers to used water that is discharged out of the original circulation, but then recovered and reused.

3. Other circulating water includes water from the boiler, production process, turbine condensate and low pressure condensate. The circulating water at Hsinpu Chemical Fiber Plant and OPTC is from the boiler; circulating water at OPTC and WHFE is recovered from the production process; turbine condensate and low pressure condensate are sources of circulating water at OPSC.

4. The "Other" category includes produced water which enters the company premise as a result of the production process.

## Far Eastern New Century Corporation 2020 Sustainability Report | Navigating a Green Future

#### **Water Recycling Rate**

	2018	2019	2020
Petrochemical	98%	98%	98%
Polyester	99%	99%	99%
Textile	90%	89%	91%
The Company	98%	98%	98%

Note: Water recycling rate = total water recycled and reused ÷ (total water withdrawal + total water recycled and reused) × 100%

#### • Water Recycling Rate (Excluding Circulating Water)

	2018	2019	2020
Petrochemical	18%	35%	36%
Polyester	17%	16%	16%
Textile	33%	31%	34%
The Company	22%	31%	32%

Note: Water recycling rate (excluding circulating water) = (total water recycled and reused - circulating water) ÷ (total water withdrawal + total water recycled and reused - circulating water) × 100%



Rainwater Rrecycling

Unit: 1.000 kL

In 2020, FEAV placed rainwater storage tanks strategically based on the locations of restrooms and canteens. Each tank is connected with 2 pipes, 1 for tap water and 1 for rainwater. The plant utilizes rainwater first for purposes such as flushing the toilets, watering plants and cleaning canteen floors. Tap water is not used until the rainwater runs out for conservational purposes. Water usage in the second half of



0

Rainwater storage tank

2020 is 25% lower comparing to the first half of the year. FEAV will continue to increase the use of rainwater storage tanks in 2021. It is anticipated that the plant will be able to recycle and reuse 43 kL of water per day in the future.

- About This Report Message from the Chairman Sustainability Strategy Blueprint
- FENC's Contribution to UN SDGs
- Identification of Stakeholders and Material Topics
- Boosting Stakeholder Dialogue
- Special Report
- Fostering Robust Governance
- Enabling Unlimited Innovation

#### S Navigating a Green Future

- 2020 Highlights
- Targets and Progress
- Material Topics
- Overview of Environmental Statistic
- 3.1 Elevating Energy and Resource Efficiency
- 3.2 Responding to Climate Change
- 3.3 Preventing and Controlling Environmental Pollution
- Oreating Inclusive Society
- Cultivating Compassionate Bonds
- Advocating Balanced Coexistence
- Appendix





The water level of Shihmen Reservoir hit a historic low in 2020. In face of severe water shortage, Taoyuan North District Water Resources Recycling Center is implementing the water reclamation project. To support governmental policy, OPTC pledges to utilize reclaimed water despite its higher costs. On October 13<sup>th</sup>, 2020, OPTC signed a contract with Taoyuan City Government as a promise to use reclaimed water and a pledge of support circular economy. Phase I is scheduled to be completed in 2024. By then, OPTC will be able to utilize approximately 15,000 kL of reclaimed water per day.



0

9 NOUSTRY, INNOVA

Eric Chueh, President of OPTC indicated that environmental protection and occupational safety have long been a priority at OPTC. Using reclaimed water is a sign of progress in a society. To achieve circular economy and environmental sustainability, OPTC eagerly dedicates efforts into the reclaimed water project. Though this means paying higher costs, it is a significant step towards the preservation of water resources. OPTC hopes to work more closely with Taoyuan City Government in the future to mitigate water shortages in the city, alleviate pressure on the water supply and bring positive influence in environmental protection.

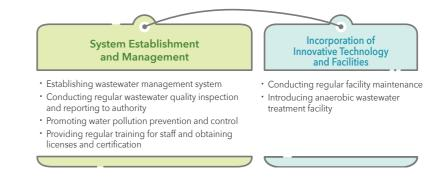


The Staple Fiber Unit at Hsinpu Chemical Fiber Plant installed a new recycling tank in 2020 and modified the pipes. The overflow pipe and discharge pipe from the water tray for the rollers of stretching machine DS 1 are connected to the recycling tank to control water quality and wastewater quantity during production. In the past, the water tank requires approximately 170 kL of water a day. The modification reduced the water consumed to 128 kL a day, saving 42 kL daily, and approximately NT\$710,000 a year.

#### Far Eastern New Century Corporation 2020 Sustainability Report | Navigating a Green Future

#### Wastewater Discharge Management

#### O Management Guidelines and Measures



The management of wastewater discharge at FENC encompasses 3 aspects:

1. Source management: Modify and optimize the production process to reduce oil and surfactant discharge.

- 2. Treatment efficiency management: Replace dated equipment and install smart control system.
- 3. Environmental impact management: Continue to build wastewater treatment facilities that reduce noise, odor and pollution to improve the quantity of recycled water and to actualize the recycling and reuse of natural resources.

The Company has a comprehensive wastewater treatment standards and SOP in place to treat the wastewater discharge. With established treatment procedure, wastewater quality is regularly tested for pollutants to ensure compliance with governmental standards. The Company also obtains industrial wastewater discharge permit prior to discharging into water bodies where permitted. Wastewater from FENC is not utilized by any other organizations.

#### Incorporation of Innovative Technology and Facility

FENC consistently innovates and upgrades wastewater treatment facilities to reduce wastewater discharge. For instance, the Company has installed modified upflow anaerobic sludge bed (UASB), in which the anaerobic system is capable of treating wastewater with higher chemical oxygen demand (COD) to lessen the load of the aerobic process that follows. The technology stabilizes wastewater quality and increase recycled wastewater. In 2020, FEIS installed UASB to improve the performance of the anaerobic treatment. The plant also replaced the aerobic septic system, added membrane bioreactor (MBR) and enhanced wastewater treatment with antimony removal technology. These measures reduce the turbidity of the reclaimed water, hence improving the recycling process and the reuse of water resources.

- About This Report
- Message from the Chairman
- Sustainability Strategy Blueprint
- FENC's Contribution to UN SDGs
- Identification of Stakeholders and Material Topics
- **Boosting Stakeholder Dialogue**
- Special Report
- Fostering Robust Governance
- Enabling Unlimited Innovation

#### Navigating a Green Future

- 2020 Highlights
- Targets and Progress
- Material Topics
- Overview of Environmental Statistic
- 3.1 Elevating Energy and Resource Efficiency
- 3.2 Responding to Climate Change
- 3.3 Preventing and Controlling Environmental Pollution
- Creating Inclusive Society
- **5** Cultivating Compassionate Bonds
- 6 Advocating Balanced Coexistence
- Appendix



#### Wastewater Discharge Sites

Note

<b>Production Site</b>	Wastewater Treatment and Discharge Site
OPTC	Wastewater goes through biotreatment internally (deep shaft aeration and anaerobic treatment). Once reaching effluent standards, it is discharged into Shulin and Dajue Rivers.
OPSC	Wastewater is treated internally until reaching the required standards, and then discharged through the municipal pipelines to Fengxian District East Wastewater Treatment Plant. Once fully treated, the wastewater is discharged into Hangzhou Bay.
Hsinpu Chemical Fiber Plant	Wastewater goes through biotreatment internally. Once reaching effluent standards, it is discharged into Fengshan River.
Kuanyin Chemical Fiber Plant	Wastewater goes through biotreatment internally. Once reaching effluent standards, it is discharged into Shulin River.
FEFC	Industrial and domestic wastewater goes through biotreatment (contact oxidation) and sedimentation internally. Once the water reaches the effluent standards, it is discharged into Shulin River.
OGM	Wastewater is first treated in house. Once reaching the effluent standards, it is discharged to the wastewater treatment plant in the industrial park for further treatment, and then discharged into Shulin and Dajue Rivers.
FEIS	Wastewater is treated internally until reaching the required standards, and then discharged through the municipal pipelines to Fengxian District East Wastewater Treatment Plant. Once fully treated, the wastewater is discharged into Hangzhou Bay.
WHFE	Treated in the internal wastewater treatment facility first, the wastewater then goes through the municipal wastewater treatment facility. Once fully treated, it is discharged into the Yangtze River.
FEPV	Wastewater is treated internally until reaching the required standards (through online testing), and then discharged into ecological pond no. 1 in Bau Bang Industrial Park. Once fully treated, the water is discharged to Thi Tinh River.
FIGP	Wastewater is treated internally until reaching the required standards and then discharged to Tone River.
APG Polytech	Wastewater is treated internally until reaching the required standards and then discharged to Ohio River.
Kuanyin Dyeing and Finishing Plant	Wastewater is treated in house, discharged to the wastewater treatment plant in the industrial park for t further treatment, and then discharged into Shulin River.
Hukou Mill	Wastewater goes through biotreatment (oxidation and aeration) internally and then discharged into Desheng River.
OTIZ	Wastewater is treated internally until reaching the required standards, and then discharged through municipal pipelines to Hedong Wastewater Treatment Plant. Once fully treated, the water is discharged to the Jing-Hang Grand Canal. Starting in 2019, data collected are actual measurements instead of estimates.
FEIW	Wastewater goes through Wuxi municipal sewage pipelines to the wastewater treatment facility. Once treated, the water is discharged into the Jing-Hang Grand Canal.
FEDZ	Wastewater is treated internally until reaching the required standards, and then discharged through municipal pipelines to Hedong Wastewater Treatment Plant. Once fully treated, the water is discharged to the Jing-Hang Grand Canal.
FEAZ	Wastewater is treated internally until reaching the required standards, and then discharged through municipal pipelines to Chengnan Wastewater Treatment Plant. Once fully treated, the water is discharged to the Jing-Hang Grand Canal.
FEAV	Wastewater is treated at the treatment center within the industrial park and then discharged to Saigon River.
FENV	Wastewater is treated at the treatment center within the industrial park and then discharged to Song Be River.
FEPV	Wastewater is treated internally until reaching the required standards (online monitoring), discharged to the wastewater treatment plant in the the No. 1 ecological pond of Baopeng Industrial Zone, and finally discharged to the Thi Tinh River.

1. There is no significant impact from wastewater discharge on the water bodies and related habitat.

2. Wastewater at OPSC includes wastewater from the manufacturing process, domestic wastewater, lab wastewater and wastewater from the cooling tower. Wastewater at Hsinpu Chemical Fiber Plant, Kuanyin Chemical Fiber Plant, FEFC and FEIS is from the manufacturing process, cooling tower, domestic wastewater and cleaning water. Wastewater at OGM, WHFE, FEDZ the polyester plant of FEPV and APG Polytech is from the manufacturing process, domestic wastewater and lab wastewater. Wastewater at Kuanvin Dyeing and Finishing Plant, OTIZ and FENV is from the manufacturing process and domestic wastewater. Wastewater at OPTC is from the manufacturing process and the cooling tower. Wastewater at Hukou Mill, FEIW, FEAZ and FEAV is from domestic wastewater. Wastewater at the textile plant of FEPV and FIGP is from manufacturing process.

3. Total wastewater volume includes domestic wastewater. The domestic wastewater was 494,000 kL in 2018, 638,000 kL in 2019 and 636,000 kL in 2020. 4.Calculation of wastewater at Hukou Mill also includes the Biomedical Business Unit of Oriental Resources Development Limited.

5. Minimum wastewater discharge standards have been established at all production sites in accordance with local regulations and industry characteristics.

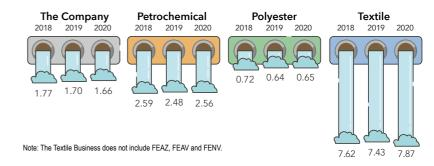
#### **Wastewater Discharge Volume**

Unit: 1.000 kL

	Petrochemical		Polyester			Textile			Total			
	2018	2019	2020	2018	2019	2020	2018	2019	2020	2018	2019	2020
Freshwater (≤1,000 mg/L Total Dissolved Solids)	0	0	0	1,368	1,416	1,385	1,134	869	720	2,502	2,285	2,105
Other Water (>1,000 mg/L Total Dissolved Solids)	4,487	6,348	6,045	1,176	1,219	1,490	2,099	2,409	2,377	7,762	9,976	9,912
Total Discharge Water	4,487	6,348	6,045	2,544	2,635	2,875	3,233	3,278	3,097	10,264	12,261	12,017

#### **O** Wastewater Volume Per Unit Production

Unit: kL/metric ton of product



Comparing to 2019, total wastewater discharge is reduced by 2%, and discharge per unit production is reduced by 5%. FENC's production sites are committed to increasing the reuse of water resources. Among them, FEAV enhanced the management of the water supply system, amending deficiencies in the water meter network and monitoring water usage in all areas. As a result, wastewater discharge reduced by 34% comparing to the previous year. All wastewater from the production process at OTIZ is recirculated and reused by the plant. In 2020, the only source of discharge is domestic wastewater. Total wastewater discharged was reduced by 65%.

#### Water-Risk Management

Climate change has altered the distribution of water resources, and maintaining water masses and water guality requires urgent attention from the global community. FENC has taken stock of Company sites exposed to water stress. Based on World Resource Institute's Aqueduct Water Risk Atlas, a publicly available tool of local-level water risk indicators, OTIZ, FEDZ and FEAZ are located within water risk areas. Hence, FENC is targeting the management of water resources for Company sites within water risk areas and has set management goals. By gaining more understanding of the social and environmental impacts on local communities, the Company is able to respond properly and protect water resources.

- About This Report
- Message from the Chairman
- Sustainability Strategy Blueprint
- FENC's Contribution to UN SDGs
- Identification of Stakeholders and Material Topics
- Boosting Stakeholder Dialogue
- Special Report
- Fostering Robust Governance
- Enabling Unlimited Innovation

#### S Navigating a Green Future

- 2020 Highlights
- Targets and Progress
- Material Topics
- Overview of Environmental Statistic
- 3.1 Elevating Energy and Resource Efficiency
- 3.2 Responding to Climate Change
- 3.3 Preventing and Controlling Environmental Pollution
- Oreating Inclusive Society
- S Cultivating Compassionate Bonds
- Advocating Balanced Coexistence
- Appendix



Water withdrawal at water risk areas dropped by 23% in 2020, and water consumption declined by 10%. The noticeable decrease underscores FENC's devotion to and performance in water resources management. The Company will continue to use and allocate water resources more efficiently and rationally to enhance sustainability.

🕽 Water-Risk Area Water W	ater Consumption	Uni	
	2018	2019	2020
Surface Water	1,802	1,054	647
Third-Party Water	487	291	414
Rainwater	131	65	24
Total Water Withdrawal	2,420	1,410	1,085
Total Water Consumption	469	456	411

.

 The scope of data collection includes 3 production sites in Suzhou, China. According to the water quality tests, total dissolved solids (TDS) across the water withdrawal categories are under 1,000 mg/L.

2. Surface water source including river, lake and creek water; third-party water source is mainly tap water.

#### Vater-Risk Area Wastewater Discharge Volume

Total Discharge Water	1,950	953	674
Other Water (>1,000 mg/L Total Dissolved Solids)	1,498	764	540
Freshwater (≤1,000 mg/L Total Dissolved Solids)	452	189	134
	2018	2019	2020

Note: The scope of data collection includes 3 production sites in Suzhou, China. According to the water quality tests, all wastewater is treated internally until reaching the required standards, and then discharged through municipal pipelines to Chengnan Wastewater Treatment Plant. Once fully treated, the water is discharged to the Jing-Hang Grand Canal.



OTIZ focuses on reducing the consumption of tap water and soft water. The plant replaced underground conduits with exposed system to make it easier for inspection and maintenance. Each month, designated personnel compile and review statistics on all water withdrawal categories, and optimize the efficiency of equipment with high water consumption. In reference to the soft water, OTIZ increases the cycle of concentration at the cooling tower to reduce water softener regeneration, and increases reclaimed water through the concentrate from reverse osmosis system. The modifications delivered noticeable results by reducing tap water usage at the southern portion of the plant by 46% in 2020; soft water usage by 8%.

#### Far Eastern New Century Corporation 2020 Sustainability Report | Navigating a Green Future



Unit: 1.000 kL

#### Strengthening Stakeholder Dialogue to Protect Water Resources

Water resources issues are high on FENC's priorities. The Company has increased its investments in water infrastructure for the 3 production sites located within water risk areas to improve efficiency. In addition, the Company takes actions toward strengthening stakeholder dialogue. By working together, we can build a solid foundation for the sustainability of water resources.



Sharing water conservation techniques during teleconferencing

In 2020, FEDZ and FEAZ met with Nike and governmental authority on water conservation. The meeting fostered mutual growth with FEDZ and FEAZ sharing water conservation techniques with industry peers.

In Suzhou, governmental authorities across all levels (district, municipal and provincial) conducted Water Conservation Enterprise and Water Efficiency Leader campaigns. OTIZ won the title of Water Conservation Enterprise in 2019; Suzhou Water Efficiency Leader in 2020. The plant also received NT\$900,000 from the government for winning the two titles. The encouragement makes OTIZ even more determined to improve water conservation techniques.

#### **3.2 Responding to Climate Change**

The impact of climate change and global warming is increasingly severe. To mitigate and adapt to the climate crisis, FENC implemented the project on TCFD Climate-related Financial Disclosure in 2019, using the TCFD framework to evaluate financial impacts on FENC sites due to climate change. For details on this assessment, please refer to <u>1.3</u> Perfecting Risk Management-Climate change risk management.

FENC has dedicated long-term efforts in corporate sustainability, advocating and implementing greenhouse gas (GHG) inventory control with site-specific reduction targets. We increase the use of renewable energy step by step and mitigate global warming caused by GHG emissions to ensure the sustainability of the natural habitat on earth.

- About This Report
- Message from the Chairman
- Sustainability Strategy Blueprint
- FENC's Contribution to UN SDGs
- Identification of Stakeholders and Material Topics
- Boosting Stakeholder Dialogue
- Special Report
- **1** Fostering Robust Governance
- Enabling Unlimited Innovation

#### **S** Navigating a Green Future

- 2020 Highlights
- Targets and Progress
- Material Topics
- Overview of Environmental Statistic
- 3.1 Elevating Energy and Resource Efficiency

#### 3.2 Responding to Climate Change

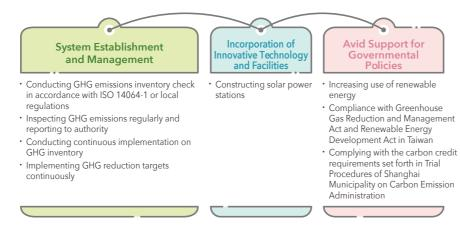
- 3.3 Preventing and Controlling Environmental Pollution
- Oreating Inclusive Society
- S Cultivating Compassionate Bonds
- Advocating Balanced Coexistence

Appendix

# 3

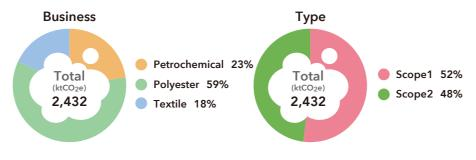
#### 3.2.1 GHG Inventory

#### GHG Management Guidelines and Measures



Production sites under FENC establish individual reduction targets specific to the industry and local governmental regulations. FEIW aims for 1% annual reduction in GHG emission; Hsinpu Chemical Fiber Plant and Kuanyin Chemical Fiber Plant aim for reaching 2%; the target for Kuanyin Dyeing and Finishing Plant is 2.5%; WHFE is striving for 1.5%. FEIS has set 2015 as the base year for carbon reduction targets of 15% by 2020; 35% by 2030. FEIS has exceeded the 2020 target with 21% reduction, and is on course for the 2030 target.

#### GHG Emissions in 2020



#### Far Eastern New Century Corporation 2020 Sustainability Report | Navigating a Green Future

#### **GHG** Emissions

	Petrochemical		Polyester		Textile			Total				
	2018	2019	2020	2018	2019	2020	2018	2019	2020	2018	2019	2020
Scope 1	221	391	364	427	470	771	48	45	137	696	906	1,272
Scope 2	149	203	195	610	570	655	337	288	310	1,096	1,061	1,160
Biofuel CO <sub>2</sub> Emission	14	15	15	0	0	0	0	0	0	14	15	15
Total	370	594	559	1,037	1,040	1,426	385	333	447	1,792	1,967	2,432

Unit: ktCO2e

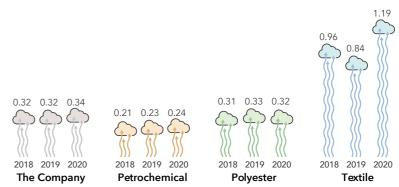
Unit: tCO2e/metric ton of product

#### Note:

1. Scope of report: The 2018 statistics include Neili Texturizing Plant, while data collection for the 6 additional sites began in 2020.

- Scope 1: direct emission includes CO<sub>2</sub>, CH<sub>4</sub>, N<sub>2</sub>O, PFCs, HFCs, SF<sub>6</sub> and NF<sub>3</sub>; scope 2 indirect emission includes CO<sub>2</sub>, CH<sub>4</sub>, and N<sub>2</sub>O; total emission does not include CO<sub>2</sub> emission from biofuel.
- 3. OPSC and FEIS conform to SH/MRV-004-2012, which only CO2 emission is calculated.
- 4. Production sites which have completed ISO 14064-1 standards for GHG inventories in 2018 included: Oriental Petrochemical (Taiwan), Hsinpu Chemical Fiber Plant, Kuanyin Chemical Fiber Plant, Kuanyin Dyeing and Finishing Plant, FEFC, Hukou Mill, OPSC, FEIS, WHFE.
- 5. Production sites which have completed ISO 14064-1 standards for GHG inventories in 2019 included: Oriental Petrochemical (Taiwan), Hsinpu Chemical Fiber Plant, Kuanyin Chemical Fiber Plant, OPSC, FEIS.
- 6. In 2020, the emission data of all production sites have been completed or are being verified by ISO 14064-1 and other inventory standards.
- 7. The total emission in 2020 for FENC's 4 production sites in Taiwan is 791 ktCO2e.

## GHG Emissions Per Unit Production



Note: The Textile Business does not include FEAZ and FEAV.

The 2020 GHG emissions increased by 24% due to the addition of 6 production sites in the scope of data collection. Among them, 4 are under Petrochemical Business and 2 under Textile Business. Emissions from the 6 sites reach 488 ktCO<sub>2</sub>e. GHG emissions per unit production decreased by 6% for the year. However, with the addition of the polyester plant of FEPV, changes in product structuring led to an increase in GHG emissions per unit production under Textile Business in 2020.

- About This Report Message from the Chairman
- Sustainability Strategy Blueprint
- FENC's Contribution to UN SDGs
- Identification of Stakeholders and Material Topics
- **Boosting Stakeholder Dialogue**
- Special Report
- **1** Fostering Robust Governance
- Enabling Unlimited Innovation

#### S Navigating a Green Future

- 2020 Highlights
- Targets and Progress
- Material Topics
- Overview of Environmental Statistic
- 3.1 Elevating Energy and Resource Efficiency

#### 3.2 Responding to Climate Change

- 3.3 Preventing and Controlling Environmental Pollution
- Oreating Inclusive Society
- Cultivating Compassionate Bonds
- Advocating Balanced Coexistence
- Appendix



#### System Establishment and Management

All FENC production sites must comply with ISO 14064-1 or local regulatory standards on the quantification and reporting of GHG emissions. In addition, all locations must complete third-party auditing once every 3 years. Currently, 16 productions sites in Taiwan, China and Vietnam have completed the audit. In 2020, FENC took even more proactive approaches to tackle GHG emissions and launched a comprehensive GHG inventory plan, which encompasses 20 production sites in Taiwan, China, Vietnam, Japan and the U.S. The quantification and reporting of the inventory follow ISO 14061-1:2018 and the 3 scopes of emissions defined in GHG Protocol developed by World Business Council for Sustainable Development (WBCSD), and third-party auditing is expected to be completed in 2022.

Currently the inventory of indirect GHG emissions of FENC included staff business trips and waste treatment in the calculation. The scope of staff business trip covers the mileage of air travels from and to production sites in Taiwan and China. Calculation of carbon emission between the departure and arrival points is based on the air travel carbon calculator established by International Civil Aviation Organization (ICAO). The 2020 carbon emissions generated during staff business trips by air travel is 164 tCO<sub>2</sub>e, 85% reduction from the previous year. The calculation for carbon emissions from waste disposal covers 16 production sites in Taiwan, China and Vietnam. The calculation of carbon footprint per ton per kilometer for waste disposal at production sites in Taiwan is based on the carbon footprint emission factors released by the Environmental Protection Administration. Calculations for production sites in China and Vietnam are based on the carbon footprint coefficient issued by State Administration for Industry and Commerce's website on carbon trading. In 2020, the annual CO<sub>2</sub> emission for waste disposal is 2,946 tCO<sub>2</sub>e.

#### ISO 14064-1:2018 Training

FENC is set to implement the verification of GHG inventories for 20 production sites in accordance with ISO 14064-1:2018. The scope of verification includes major GHG emitters from the entire supply chain. The Company launched the coaching program in 2020 for the ISO verification. In June, training was conducted for GHG management members at all production sites. The 2-day training was provided through both in-person and online formats held simultaneously at 15 remote locations. A total of 90 employees were in attendance.



pply r the ment ided at 15



#### Far Eastern New Century Corporation 2020 Sustainability Report | Navigating a Green Future

#### Incorporation of Innovative Technology and Facility

# Reducing Carbon Eemissions with Digital Upgrade

#### 1. Teleconferencing

FENC's production sites are located worldwide. Thus, the Company has adopted teleconferencing for years as a way to reduce environmental impacts and to facilitate efficient communication, while continuing optimizing the system and interface to refine this meeting format. In 2020, teleconferencing was considered the top option for all internal and external meetings, which helps reduce carbon footprints and meet the physical distancing requirement during the COVID-19 pandemic.

#### 2. Lower Business Commute

Physical travel is replaced with online communication, and unnecessarily business travels are minimized. FENC sites utilize digital tools to enhance management and reduce the number of business trips.

#### Solar-Powered Street Lighting System

FEAV replaced the 48 street lighting fixtures adjacent to the plant with solar-powered street light. Though solar-powered equipment costs far more than the 0.25kW light bulbs, the solar option costs far less in terms of energy spending. The plant will be able to recoup the installation costs within 10 months, and save NT\$140,000 in electricity spending yearly after that. Most importantly, this change is a significant step in bolstering the climate strategy on the use of renewable energy.





- About This Report
- Message from the Chairman
- Sustainability Strategy Blueprint
- FENC's Contribution to UN SDGs
- Identification of Stakeholders and Material Topics
- **Boosting Stakeholder Dialogue**
- Special Report
- Fostering Robust Governance
- Enabling Unlimited Innovation
- **S** Navigating a Green Future
- 2020 Highlights
- Targets and Progress
- Material Topics
- Overview of Environmental Statistic
- 3.1 Elevating Energy and Resource Efficiency
- 3.2 Responding to Climate Change
- 3.3 Preventing and Controlling Environmental Pollution
- Oreating Inclusive Society
- Cultivating Compassionate Bonds
- Advocating Balanced Coexistence
- Appendix



#### Avid Support for Governmental Policies

The enactment of Trial Procedures of Shanghai Municipality on Carbon Emission Administration in 2013 puts a cap on carbon emission for OPSC and FEIS. The two subsidiaries ensure regulatory compliance by formulating various carbon reduction and monitoring measures, and establishing energy conservation and carbon reduction goals at each year end for the coming year. The progress is reviewed monthly during energy conservation meetings, where improvement measures are also proposed with designated lead agency for action. Each day, staff track the fluctuation of carbon pricing and report the observation during monthly meetings.

#### Carbon Quotas and Emissions of OPSC and FEIS

			2018	2019	2020
	OPSC	Quota	173	166	162
	OFSC	Actual Emissions	159	161	150
_	FEIS	Quota	344	324	326
	FEIS	Actual Emissions	331	325	309

Note: The Quota of OPSC in 2019 was corrected from estimated emissions to government approved quota, and the actual emissions were revised to verification emissions. The Actual Emissions of FEIS in 2019 were revised to verification emissions.

#### 3.2.2 Renewable Energy Use

FENC supports the use of renewable energy with actions. We reduce GHG emissions and minimize environmental impact induced by production activities. Since 2016, we have been building solar power stations at production sites in China. In 2020, the solar power stations in Taiwan, China and Vietnam produced a combined total of 13.15million kWh of power, which 84% of solar power generation is for FENC's own use. FENC has started conducting feasibility studies on solar power stations at Hsinpu Chemical Fiber Plant, Hukou Mill, Kuanyin Dyeing and Finishing Plant as well as production sites scheduled to be constructed in Vietnam.

#### Scheduling and Planning for Construction of Solar Power Station



According to Renewable Energy Development Act, major energy users must incorporate 10% of green power in the energy mix. FENC has been purchasing green power since 2015. In addition to ongoing venture in solar power generation, FENC also evaluates the feasibility of the purchase of renewable energy. OPTC will generate green power with the biogas produced during the wastewater treatment process.

Since 2015, FENC has been purchasing green energy from Taiwan Power Company. When the trading of Taiwan Renewable Energy Certificate (T-REC) started in 2018, FENC has purchased 138 renewable energy certificates from the Southern Region Campus of Industrial Technology Research Institute in 2019, 150 renewable energy certificates from Penghu University of Science and Technology in 2020. The total amount of renewable energy purchased reached 1.19 million kWh.

Unit: ktCO2e

#### Smart Green Plant

To maintain a competitive edge, ensure environmental sustainability and improve workplace condition, FEAV has built a smart green plant. The plant was certified with LEED Silver by U.S. Green Building Council in October 2019, and production had begun in January 2020. It is the first apparel manufacturing plant built by Taiwanese enterprise in Vietnam that incorporates smart and green design. The factory utilizes renewable energy extensively with 2,800 square meters of rooftop solar panels, generating 40kW of monthly output that powers approximately 23% of the energy needed for 72 production lines.



13 CLIMAT

The green design incorporated in this plant includes wet curtain walls controlled by centralized smart management system. Sensors are used to monitor the indoor temperature and humidity, and keep them at an ideal level. The building design adopts arcological concepts and green building materials; the roof garden helps mitigate heat island effects by reducing the temperature by 3°C to 10°C; rainwater and wastewater recycling rate is as high as 91%; drought-resistant plants are used in the landscape; automatic sprinkler system is designed to conserve water and restore the natural habitat.

The smart design concepts incorporated also include IoT with visualized data monitored in real time; smart logistics, which utilizes smart warehousing system to store and pick up the materials with speed and agility, and deliver the packaging materials directly to the work station; smart manufacturing, which involves 3D patternmaking, semi-automatic scheduling and productive recording system. Overall, the system saves NT\$5.91 million in annual costs.

- About This Report Message from the Chairman
- Sustainability Strategy Blueprint
- FENC's Contribution to UN SDGs
- Identification of Stakeholders and Material Topics
- Boosting Stakeholder Dialogue
- Special Report
- **1** Fostering Robust Governance
- Enabling Unlimited Innovation

#### **S** Navigating a Green Future

- 2020 Highlights
- Targets and Progress
- Material Topics
- Overview of Environmental Statistic
- 3.1 Elevating Energy and Resource Efficiency
- 3.2 Responding to Climate Change
- 3.3 Preventing and Controlling Environmental Pollution
- Oreating Inclusive Society
- Cultivating Compassionate Bonds
- Advocating Balanced Coexistence

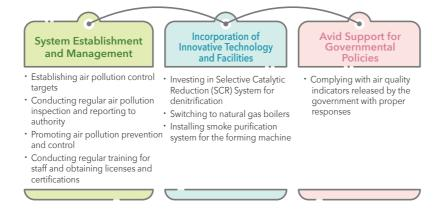
Appendix



## **3.3 Preventing and Controlling Environmental Pollution**

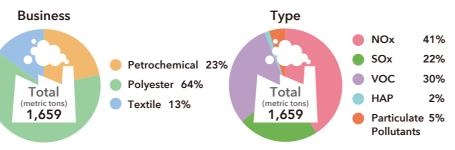
3.3.1 Air Pollution Management

Air Pollution Management Guidelines and Measures



The emission of air pollutants saw a dramatic decline of 16% in 2020, and emission per unit production decreased by 18%, which is the equivalent of 0.05kg/metric ton. The numbers reflect the effectiveness of FENC's strategies in upgrading equipment and facilities as well as managing the source of air pollution. Among the Businesses, air pollutants from Petrochemical Business increased by 23% in 2020. The increase is attributed to the catalyst used for exhaust treatment at OPSC, which is approaching the end of its 5-year life cycle. The decline in catalyst activity results in higher concentration of pollutants in the exhaust, it has purchased new catalyst and replacement will take place in June 2021 during the turnaround period. OPSC also invested in a new exhaust treatment facility that is scheduled to be completed and in operation in September 2021, which will further reduce the concentration of pollutants from the exhaust. For Polyester Business, the measures reduced air pollutant emission for the entire Business by 31% in 2020, because of Hsinpu Chemical Fiber Plant replaced the heavy crude oil boiler with natural gas boiler; FEFC cuts back on steam processing; FEIS revamped the production process with low nitrogen transformation.

#### Air Pollution Emissions in 2020



#### Far Eastern New Century Corporation 2020 Sustainability Report | Navigating a Green Future

#### Air Pollution Emissions

	Petrochemical			Polyester			Textile			Total		
	2018	2019	2020	2018	2019	2020	2018	2019	2020	2018	2019	2020
NOx	131	143	156	727	655	418	104	121	108	962	919	682
SOx	56	74	70	163	286	231	65	76	71	284	436	372
VOC	108	96	141	368	361	352	6	7	11	482	464	504
HAP	0	0	0	8	24	26	0	0	0	8	24	26
Particulate Pollutants	3	7	12	47	53	37	37	80	26	87	140	75
Total	298	320	379	1,313	1,379	1,064	212	284	216	1,823	1,983	1,659

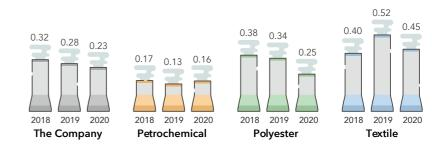
Note:

Only gases emitted are listed.
 Particulate Pollutants include particulate matter (PM), dust and smoo.

2. Fairbalact includes foundation include particular measured values, annualized sample values, calculate values, and permitted amounts of emissions. Actual measured values, annualized sample values, calculate values, and permitted amounts of emissions. Actual measured values, annualized sample value

4. Data on hazardous air pollutants (HAP) are provided by APG Polytech in the U.S. and FIGP in Japan. The 3 HAPs identified at APG Polytech are MEG, acetaldehyde and 1,4-Dioxane, which are regulated by U.S. Environmental Protection Agency. Acetaldehyde, which is on the list of HAPs regulated in Japan, is identified at FIGP.

#### Air Pollution Emissions Per Unit Production



Note: The Textile Business does not include FEAZ, FEAV and FENV.

Unit: KG/metric ton of product

Unit: metric tons

- About This Report
- Message from the Chairman
- Sustainability Strategy Blueprint
- FENC's Contribution to UN SDGs
- Identification of Stakeholders and Material Topics
- Boosting Stakeholder Dialogue
- Special Report
- Fostering Robust Governance
- Enabling Unlimited Innovation

#### **S** Navigating a Green Future

- 2020 Highlights
- Targets and Progress
- Material Topics
- Overview of Environmental Statistic
- 3.1 Elevating Energy and Resource Efficiency
- 3.2 Responding to Climate Change
- 3.3 Preventing and Controlling Environmental Pollution
- Oreating Inclusive Society
- Cultivating Compassionate Bonds
- Advocating Balanced Coexistence
- Appendix



#### Air Pollution Emissions Per Unit Production in 2020

	Petrochemical	Polyester	Textile	The Company
NOx	0.06	0.10	0.22	0.10
SOx	0.03	0.05	0.15	0.05
VOC	0.06	0.08	0.02	0.07
HAP	0.00	0.01	0.00	0.00
Particulate Pollutants	0.01	0.01	0.06	0.01
Total	0.16	0.25	0.45	0.23

Unit: KG/metric ton of product

Note: The Textile Business does not include FEAZ, FEAV and FENV

#### System Establishment and Management

FENC continues to introduce new technology on air pollution prevention and control, and examines existing facilities and production process regularly. The boilers and exhaust pipes are also inspected regularly to ensure regulatory compliance and help reach reduction targets. In 2020, OPTC sent operational parameters on all air pollution prevention and control equipment directly to the data collection system at the control center and designed an independent control interface for early detection and improvement.

On August 6<sup>th</sup>, 2019, Environmental Protection Administration of the Executive Yuan, Taiwan issued the notice, Public or Private Premises List of Dedicated Air Pollution Control Units or Personnel and Dedicated Health Risk Assessment Personnel. Being a PTA manufacturer, OPTC is among the first group of enterprises required to have inhouse health risk assessment personnel. In 2020, OPTC began recruitment and training. After being certified, the health risk assessment personnel will be deployed in accordance with the regulatory requirement. OPTC also installed continuous emission monitoring system (CEMS) and conducts relative accuracy test audit (RATA) quarterly. The plant also has anomaly reporting mechanism in place. In case of abnormal emission, the reporting mechanism sends notifications immediately to bolster pollution prevention and control.

#### Avid Support for Governmental Policies

Seasonal weather tends to take the air quality at FENC production sites for a downward spin in autumn and winter. Thus we strictly comply with all government mandates on air pollution and control. When Hsinpu Chemical Fiber Plant receives notice from the Environmental Protection Administration about deteriorating air quality, the plant activates tiered response based on the severity, including checking boiler operation, activating prevention and control facilities and reducing material feed to keep air quality from deteriorating. OPSC and FEIS responded to the government mandate by scheduling the annual maintenance in November, and reducing operations and transport vehicles that are prone to generate dusts.OGM applied for industrial boiler upgrade subsidy from Taoyuan City Government. The subsidy is used toward upgrading natural gas pipelines, installing pressure-reducing stations and changing boiler burners. The installation and upgrade have been completed in 2020, and currently, all boilers at OGM are natural gas boilers.

#### Incorporation of Innovative Technology and Facility

To reduce air pollution, Hsinpu Chemical Fiber Plant and Kuanyin Chemical Fiber Plant invested in Selective Catalytic Reduction (SCR) System for denitrification. SCR allows NOx and ammonia to mix through a special catalyst, and converts the mixture into innocuous nitrogen and water. The system is expected to reduce 70% of NOx in the coal water slurry. The 4 sets of equipment at Kuanyin Chemical Fiber Plant were fully installed and the 6 sets in Hsinpu Chemical Fiber Plant are expected to be installed by 2022. Hsinpu Chemical Fiber Plant replaced the heavy crude oil boiler with natural gas boiler, which reduced SOx by 96%, NOx by 86% and particle matters by 93%. In 2020, OTIZ added 5 regenerative thermal oxidizers (RTOs) to treat the exhaust, reducing volatile organic compounds (VOC) by 90%. FEIS retrofitted the dryer for filament and increased the airflow of exhaust fan, which greatly reduced VOC by 16%.

#### **Chain Grate Boiler Retrofit**

The polyester plant of FEPV is the first among FENC production sites to install chain grate boilers. In terms of investment or operational performance, chain grate boilers are best suited for heating the heat conduction oil based on the scale of production for this plant. However, we faced a few major challenges during the process. Depending on the type of coal used, boiler slagging may occur, which affects production. The desulfurization system also needs improvement. Therefore, the polyester plant of FEPV established an interdepartmental team to tackle system improvement. After a year of hard work, the team has greatly improved the reliability and stability of the chain grate boilers. The clogging issue at the desulfurization tower has also been solved, thus improving its efficiency, reducing SOx by 60% and lower the costs for fly ash treatment by NT\$2.13 million. Futhermore, the plant has also accumulated valuable experience in operating and repairing coal boilers, and will be able to share the knowledge with other production units.





9 INDUSTRY, INNOVATION 13 CLIMATE

Prior to the improvement:Large amount of fine coal particles causes boiler slagging

After the improvement: The boiler is functioning properly after standardizing the particle size of

## About This Report

- Message from the Chairman
- Sustainability Strategy Blueprint
- FENC's Contribution to UN SDGs
- Identification of Stakeholders and Material Topics
- Boosting Stakeholder Dialogue
- Special Report
- Fostering Robust Governance
- Enabling Unlimited Innovation

#### S Navigating a Green Future

- 2020 Highlights
- Targets and Progress
- Material Topics
- Overview of Environmental Statistic
- 3.1 Elevating Energy and Resource Efficiency
- 3.2 Responding to Climate Change
- 3.3 Preventing and Controlling Environmental Pollution
- Oreating Inclusive Society
- Cultivating Compassionate Bonds
- Advocating Balanced Coexistence
- Appendix



#### 3.3.2 Waste Management

#### **O** Waste Management Guidelines and Measures



#### O Data of Waste Unit: metric tons 2018 2019 2020 General Manufacturing Process Wastes 83,152 114,277 145,980 Recyclable Business **Domestic Wastes** 3.159 1.743 1,344 and Wastes Reusable Hazardous Business Wastes Total 3.828 8.203 5,363 Wastes 124,223 152,687 **Total Recyclable and Reusable Wastes** 90,139 **Energy Uses** 5.939 3.998 1,293 Manufacturing Incineration 6,910 9,747 8,999 Process Wastes Landfilling 1.089 797 228 General Other Treatment Methods 2,265 1,581 1,036 Business 368 373 **Energy Uses** 367 Wastes Non-1.294 1.089 1,175 Incineration Manufacturing Recyclable Process Wastes Landfilling 439 601 and Non-390 Reusable Other Treatment Methods 111 125 111 Wastes **Energy Uses** 414 132 0 774 3,692 5,483 Incineration Hazardous Business Wastes Total 2 2 Landfilling 0 22 36 85 Other Treatment Methods Non-Reusable Wastes 18,941 21,411 20,615 **Total Wastes** 109.080 145,634 173,302

Note: Recycling and reuse includes recycling and reuse by the plants, selling of waste materials, and recycling by commissioned contractors.

#### Far Eastern New Century Corporation 2020 Sustainability Report | Navigating a Green Future

#### O Percentage of Waste Volume Per Unit Production



#### Recyclable and Reusable Wastes

General Business Wastes
Hazardous Business Wastes

Note: The Textile Business does not include FEAZ, FEAV and FENV.

Total waste in 2020 increased by 19% largely due to production increase. However, FENC encourages recycling and reuse, turning waste to reusable resources through internal recycling or with the help of waste management companies. Though there is a slight upward trend in total waste generated, the volume of non-recycled and non-reused waste decreases by 4% comparing to the previous year, and the percentage of recycled and reused waste rose from 85% to 88%. Comparing to 2019, waste per unit production rose by 19%. The increase in waste generated is mainly the result of production modification, pilot runs as well as workplace accidents.

FENC is consistent in efforts to enhance waste management at all production sites. We implement waste avoidance and promote recycling and classification so that resources can be reused. We also choose licensed waste management companies to make sure that valuable waste is recycled and reused, and valueless waste is properly disposed of to prevent pollution.

At OGM, removed labels are a major source of waste, accounting for 81% from the entire plant. In Taiwan, the number of incinerators at solid waste treatment plants is limited, which delays the cleanup and treatment process. OGM is planning to build the incinerator facility to treat industrial solid waste, and has obtained the permit for installing stationary pollution source. Construction began in June 2020 and is scheduled to be completed in September 2021. OGM has also applied for the permit to operate stationary pollution source, and is ready to start turning waste labels into thermal energy.

- **About This Report**
- Message from the Chairman
- Sustainability Strategy Blueprint
- FENC's Contribution to UN SDGs Identification of Stakeholders and
- Material Topics
- **Boosting Stakeholder Dialogue**
- 🔶 Special Report
- Fostering Robust Governance
- Enabling Unlimited Innovation

#### Navigating a Green Future

- 2020 Hiahliahts
- Targets and Progress
- Material Topics
- Overview of Environmental Statistic
- 3.1 Elevating Energy and Resource Efficiency
- 3.2 Responding to Climate Change
- 3.3 Preventing and Controlling Environmental Pollution
- Creating Inclusive Society
- **5** Cultivating Compassionate Bonds
- 6 Advocating Balanced Coexistence
- Appendix



FEAZ installed online warehouse surveillance system to monitor hazardous waste in 2020. The system is connected to the security office, allowing security staff to monitor hazardous waste in real time. Each year, FEAZ conducts 2 on-site inspections with waste management companies, while FEIS holds annual training for waste management companies and downstream suppliers once a year to explain the management system and optimization guidelines. Eight suppliers took part in this training in 2020.

Since July 2020, FENV has been implementing the coprocessing approach by working with cement suppliers chosen by customers to convert non-recyclable production waste into energy. The waste-to-energy (WTE) process takes place in a hightemperature environment in the cement kiln. During the second

Co-processing at cement kiln

## Support Environment and Earth by Minimizing Plastics

Waste management at FEAV is guided by the principle, "minimizing waste with classification; turning valueless to valuable." The plant offers training on waste classification for both new and existing employees. In addition. FEAV installed FEAV Waste Classification Bulletin at all interior and exterior waste collection locations to remind employees to recycle.

half of 2020, the recycling and reuse rate at FENV rose from 75%

dioxins cannot not be properly treated in an incinerator, it does

decompose at an average temperature of 1.300°C in a cement

kiln. Cement kiln detoxifies the majority of waste materials

generated by humans, and regenerates them into reusable

Additionally, a study done by WBCSD indicates that while

Waste to Energy

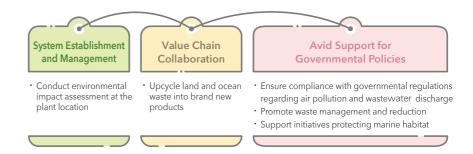
to 100%.

resources.

- 1. The caterers switched to cotton dessert bags. As a result, the plant reduced the consumption of plastic bags by approximately 312 kg in 2020
- 2. Instead of providing 1 trash bin for each office employee, a team of 6 to 8 employees now share 2 trash bins, 1 for paper waste and 1 for domestic waste. By removing 233 trash bins, monthly reduction of plastic bacs reached 930 to 1.860 rolls.

## 3.3.3 Ecological Protection

#### Biodiversity Management and Measures



All FENC production sites underwent multiple assessments in accordance with environmental regulations during the planning stage. Sites chosen are located within industrial zones permitted by the local governments. None of the properties are located within wildlife preservation areas or reserves, and no animals on site are listed on the IUCN Red List of Threatened Species or national conservation lists.

It is our pledge to devote every effort possible to keep production activities from impacting local biodiversity. In order to reduce environmental impacts during production. OPTC ensures higher efficiency in the operation of pollution prevention and control equipment, and conducts annual environmental testing to monitor environmental impacts. The plant holds monthly environmental impact meetings with supervisors from all units to discuss existing and potential impacts while exploring responses and improvement measures that will reduce negative impacts on local environment and habitat



17 PARTNERSHIPS



In 2020, FEAV was honored in the Green List of Bình Dương Green Book from Bình Dương Provincial People's Committee in Vietnam. The award recognizes enterprises with reputable corporate image and brand value that have contributed significantly to environmental protection in Bình Dương Province. FEAV has been acknowledged for its devotion to the cause as well as the preventive measures it has taken to mitigate environmental impact. FEAV demonstrated its contribution to the protection of local environment and support the governmental direction to "balance economic development and environmental protection," thus deserving the award.



13 CLIMATE

